

Effects of Background

Brad Wargelin *Chandra* X-Ray Center Smithsonian Astrophysical Observatory





Relative Importance

Rates (ct/s/arcsec²):

- ACIS front-illuminated (FI)
- ACIS back-illuminated (BI)
- HRC-I
- HRC-S

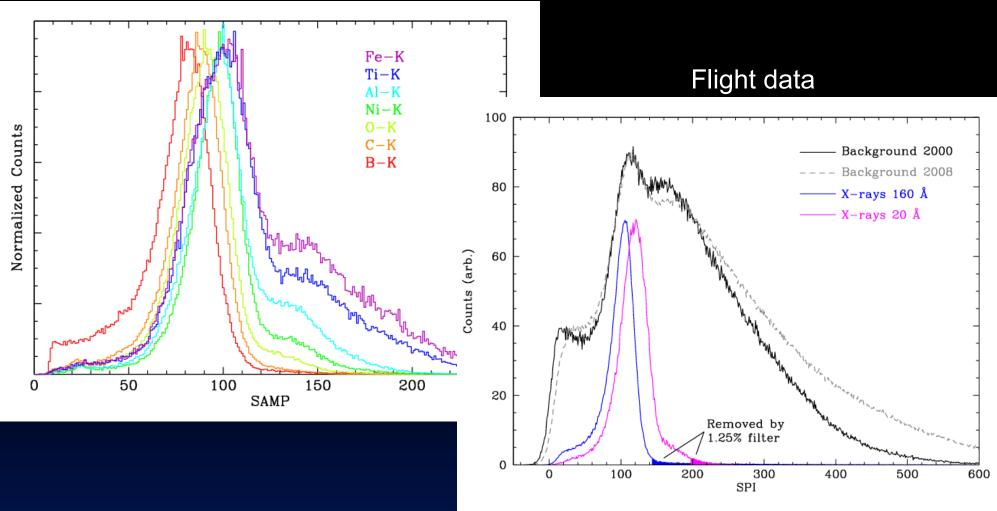
1 x 10⁻⁶ (L2, 0.3-10 keV) 3 x 10⁻⁶ 2 x 10⁻⁵ (L2) 6 x 10⁻⁵

ACIS has energy resolution (~150 eV FWHM) so its effective BG is lower.



Token Mention of HRC

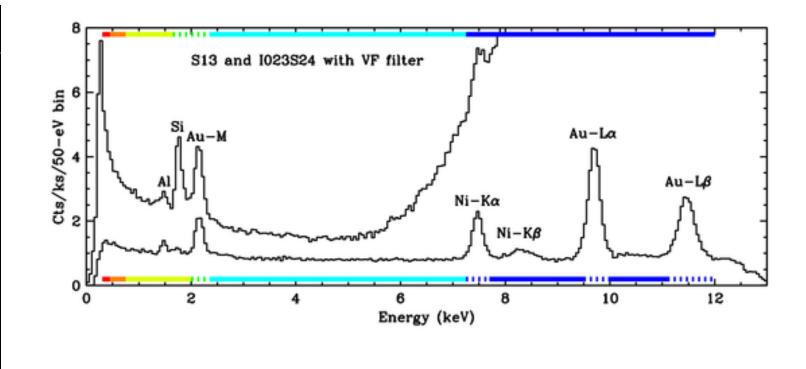
Ground calibration data



HRC-S has a wee bit of energy resolution, useful for LETG/HRC-S BG reduction







ACIS BG

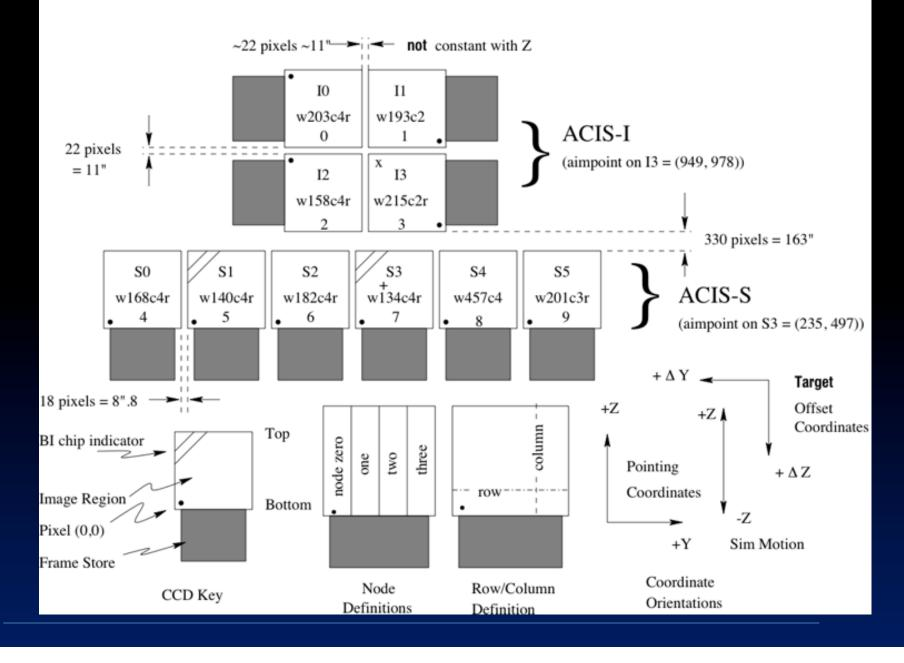
Top curve = BI chips (average) Bottom curve = FI chips (average)

Continuum + instrumental fluorescence lines



ACIS FLIGHT FOCAL PLANE

CXC





The Prime Directives (or, What's the Point?)

Reduce the BG (to improve S/N) Subtract or model the BG (to determine source strength)

Point source: use nearby BG region in that observation. Extended source: use nearby BG if there's space. If not, use a CALDB BG file and scale it, normalizing to high energy channels.



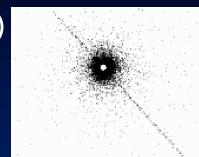


X-Ray vs Detector BG

Detector BG from cosmic rays and solar particles. Dominates at most energies.

X-ray BG (significant at low energies):

- Extragalactic (absorbed power law--Galactic N_H, index -1.46)
- Galactic halo (absorbed thermal, kT~0.2 keV)
- Local Bubble (unabsorbed thermal, kT~0.1 keV)
- Solar wind charge exchange (pseudo-thermal, kT~0.1 keV)
- (Also readout streaks from bright sources)





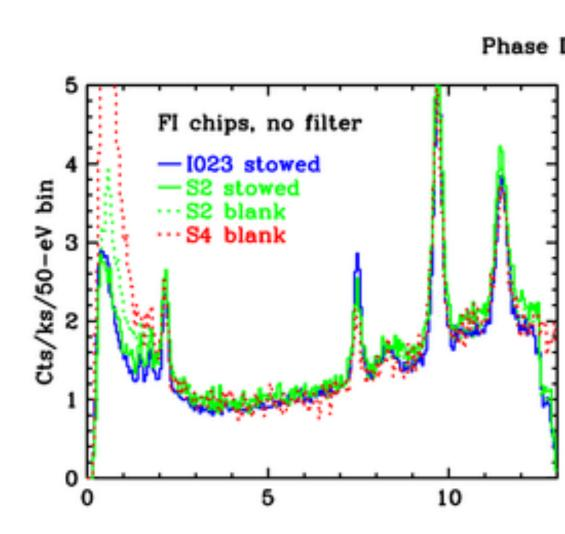


X-Ray vs Detector BG

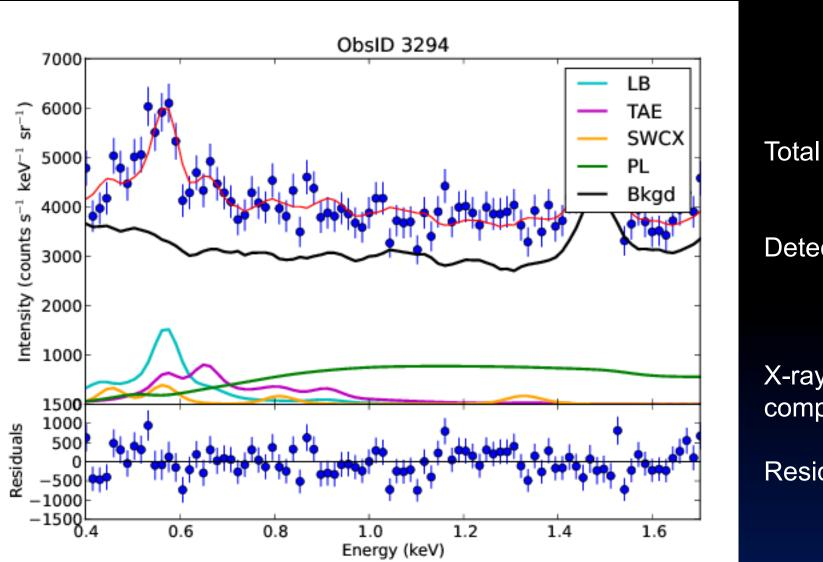
Detector BG in "ACIS stowed" files.

Detector BG + typical X-ray BG in "Blank Sky" files

Both available in CALDB (extra download)







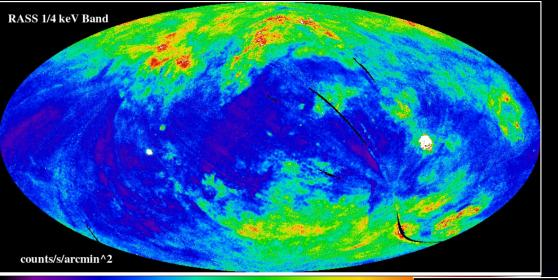
Detector BG X-ray components Residuals

Hubble Deep Field-North ACIS-I Spectrum





X-ray BG



0.00100

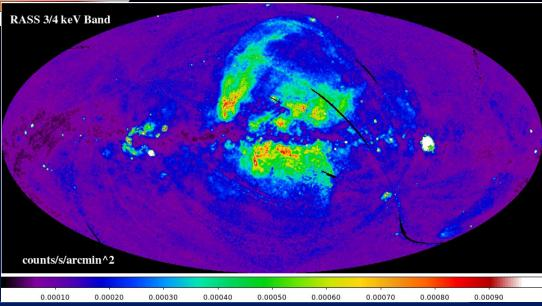
0.00120

0.00140

Blank sky fields are in dim parts of the sky with |b|>20 deg. Sources "identifiable by eye" are removed.

Blank sky data are divided into epochs but the X-ray/det BG ratio is affected by t-dep QE, solar cycle, etc.

0.00080





0.00020

0.00040

0.00060



X-ray and Detector BG are Variable

X-rays: SWCX (hours to years)

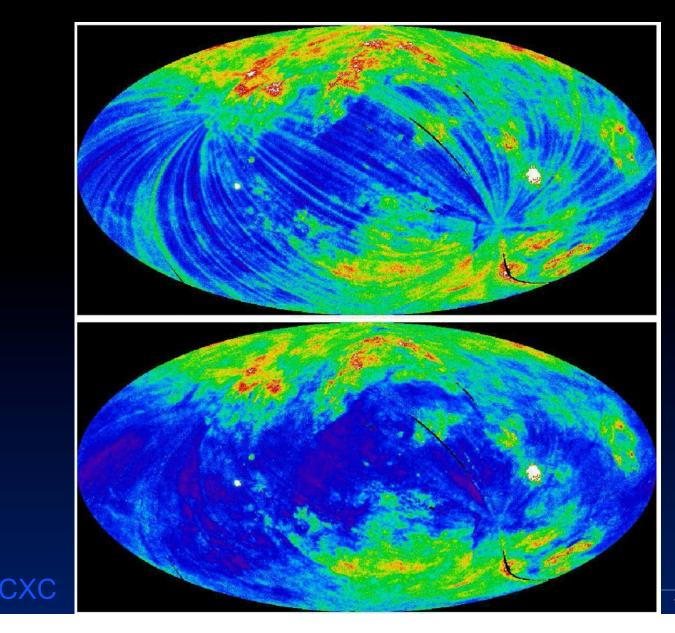
Detector BG:

- Solar cycle (days to years, cosmic rays)
- BG flares (minutes to hours, solar particles)





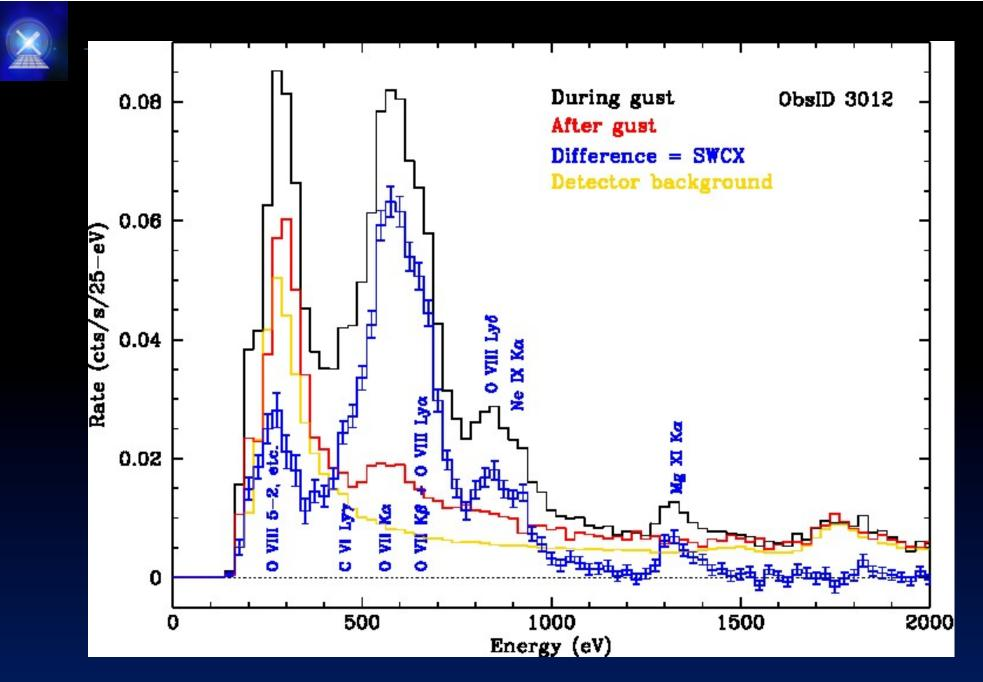
Solar Wind Charge Exchange (SWCX)



ROSAT LTEs are from geo/helio SWCX fluctuations

Variability caused by solar wind gusts, changing viewing geometry (about Earth and Sun), and solar cycle effect on heliospheric neutral gas.

¹/₄-keV band, Galactic coords; Snowden et al. (2009)



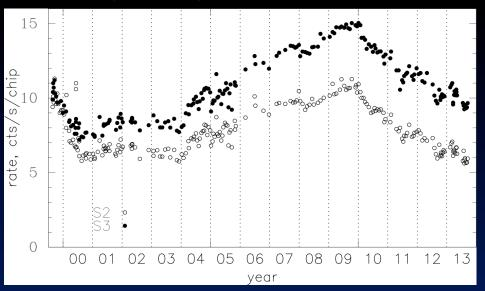


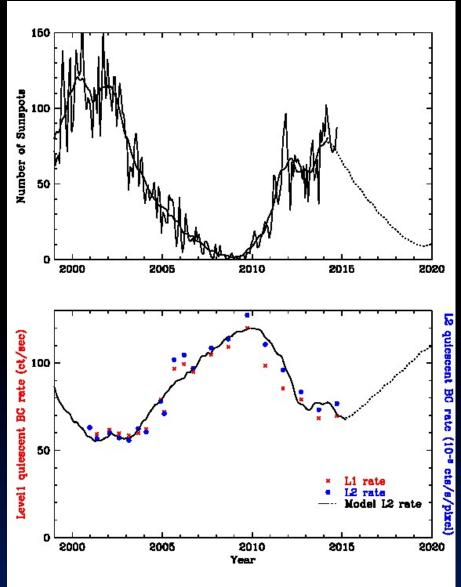
HRC-S

Increased solar activity (more sunspots)

- \rightarrow stronger magnetic field
- → fewer CRs get into heliosphere (with ~1 year lag for solar wind transit)

ACIS (S2, S3)





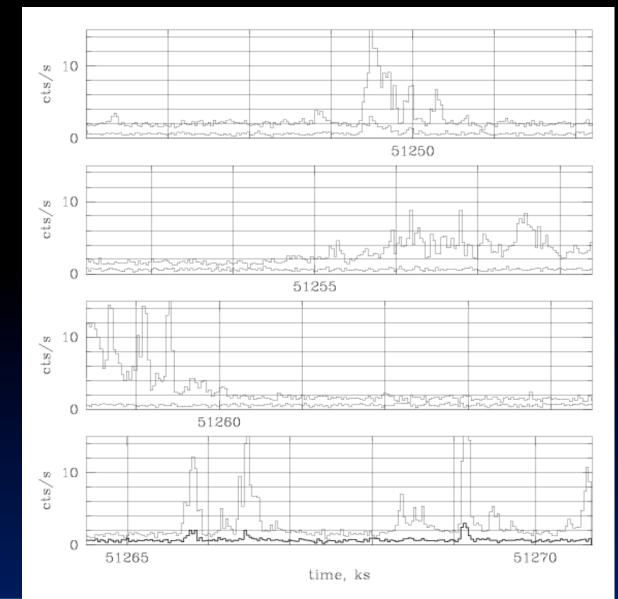


BG Flares

Caused by non-CR charged particles (solar protons?) that make it past the baffles.

Top trace is S3 (BI), bottom S2 (FI).

BI chips more sensitive to lowenergy flares.







BG Flare Removal

deflare

Remove all sources (to improve S/N of BG and eliminate X-ray variability).

Usually best to look in 2.4-6 keV range: below may be affected by SWCX, above has high BG.

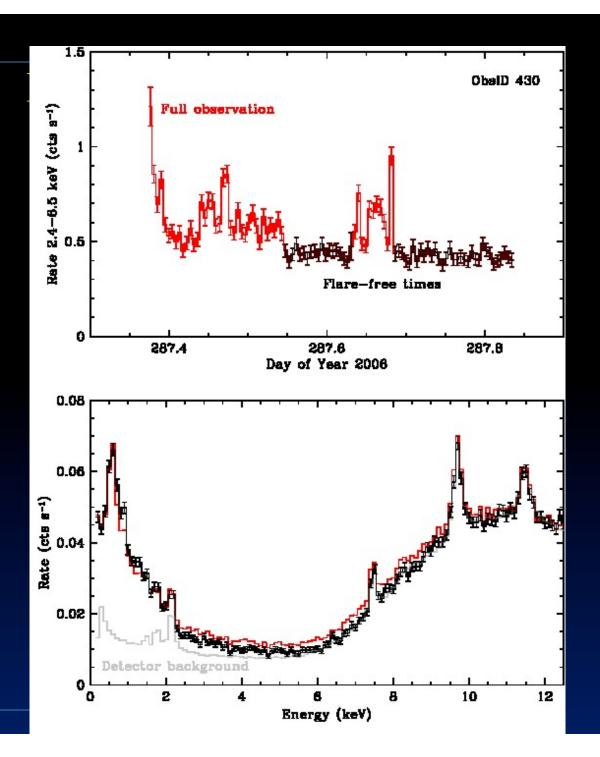
BI and FI may be affected differently —check/treat separately. Can also be used on HRC, or use DTF filtering (ask Helpdesk)





Will flare removal help S/N? For point sources, probably only if the flare is short and intense, otherwise it may be best to ignore.

Flare removal IS necessary if you're studying the X-ray BG because the flare spectrum is not known.

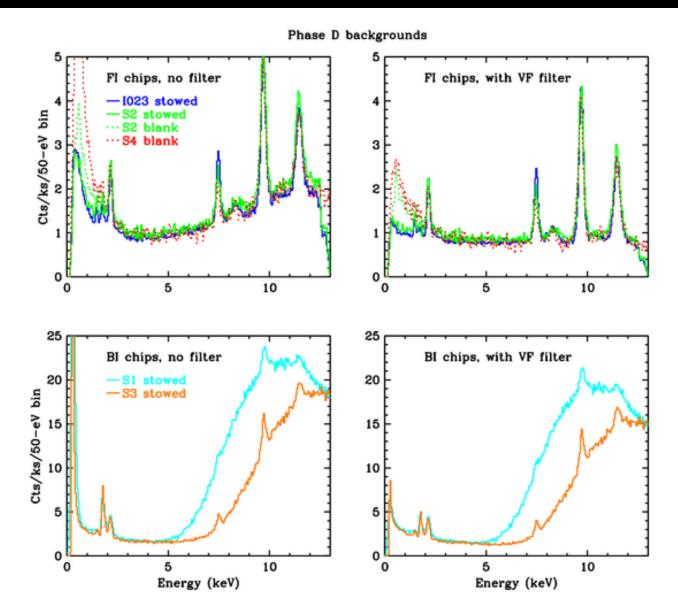




32 64 128 8 0 16 1 2 4

VF Filtering

- In VF mode, events record info from 5x5 island instead of normal 3x3 → CRs easier to ID.
- VF filtering removes 1-2% of weak/diffuse X-ray events but...
- Do NOT apply if studying brightish point sources. (Readout streak and PSF wings look like CR hits.)
- Must reprocess with check_vf_pha=yes



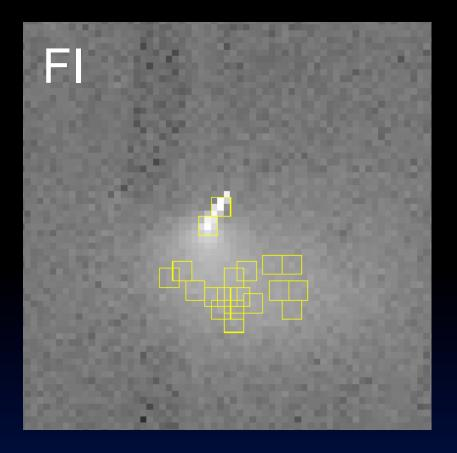



32	64	128
8	0	16
1	2	4





FI vs BI and 5x5 vs 3x3 (VF vs F)



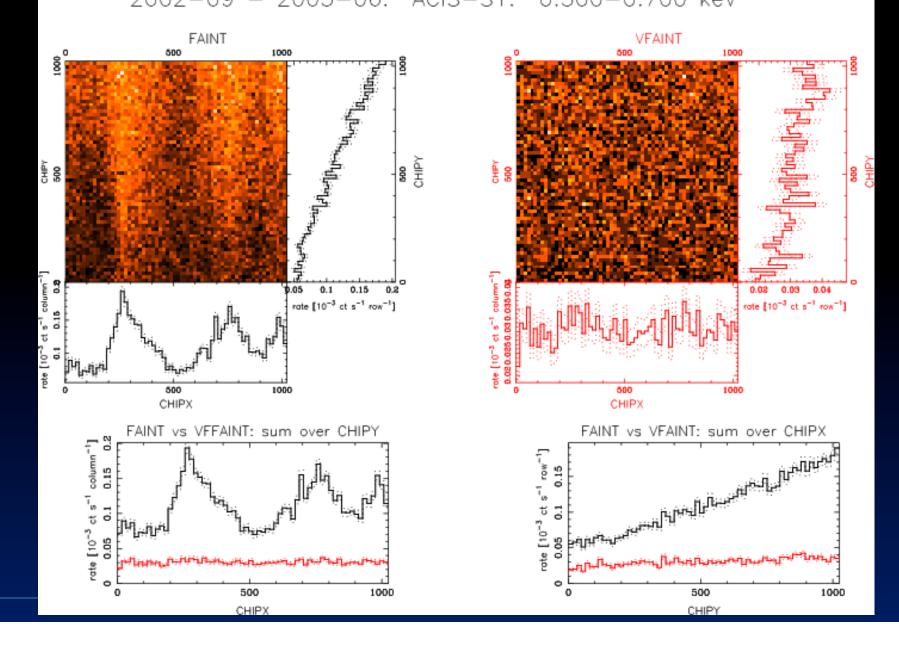


FIs have thicker depletion region \rightarrow CRs deposit more charge along longer path \rightarrow easier to ID, so lower BG than BIs.

5x5 island (not shown) contains more info than standard 3x3 (shown).



VF Filtering Also Improves BG Uniformity 2002-09 - 2005-06: ACIS-S1: 0.300-0.700 keV





BG nonuniformity and normalization

If using Blank Sky or ACIS Stowed BG files, it's a good idea to reproject_events on the sky to match your observation, then apply the same extraction region to ensure you have the same BG (apart from the normalization) in each file.

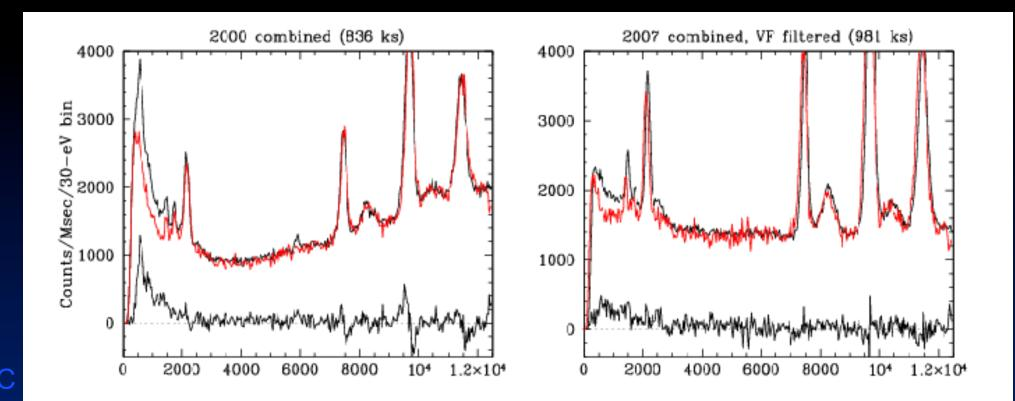
Use 9.1-12.1 keV (after checking that your observation doesn't have an energy cutoff) for normalization---pure BG there, no X-ray events. But Blank Sky data are a mix of X-ray BG and detector BG; normalizing to high-energy rates scales the detector BG correctly but not necessarily the X-ray BG.





CX

Energy calibration is good to 0.3%. At 10 keV that's 30 eV so don't be alarmed by "P Cygni" profiles after BG subtraction----that's why you use 9.1-12.1 keV for normalization---the spectrum is pretty flat at the boundaries so small shifts have negligible effect on counts.





Summary

Apply VF filtering if studying faint emission.

Look for BG flares (remove sources, check 2.4-6.5 keV light curve) and remove if it improves source S/N.

Using ACIS Stowed or Blank Sky BG data is complicated. (Ask for help.)





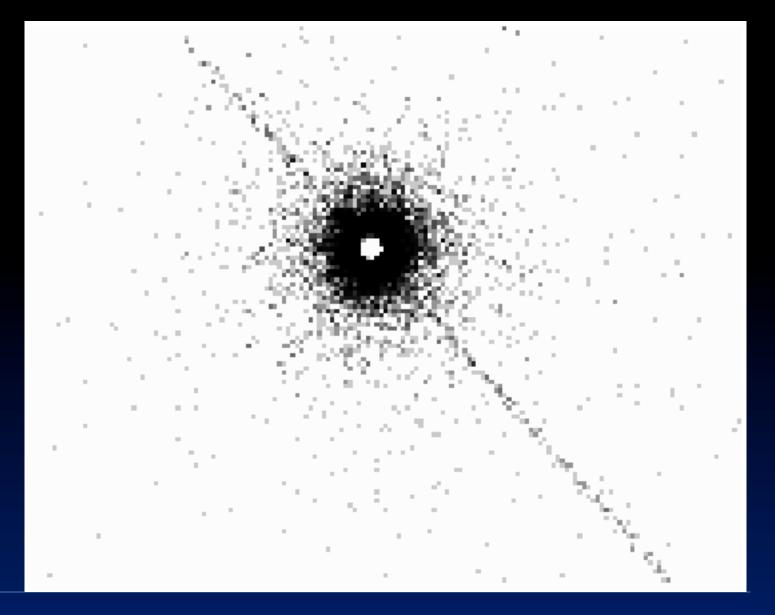
End

Extra slides beyond here



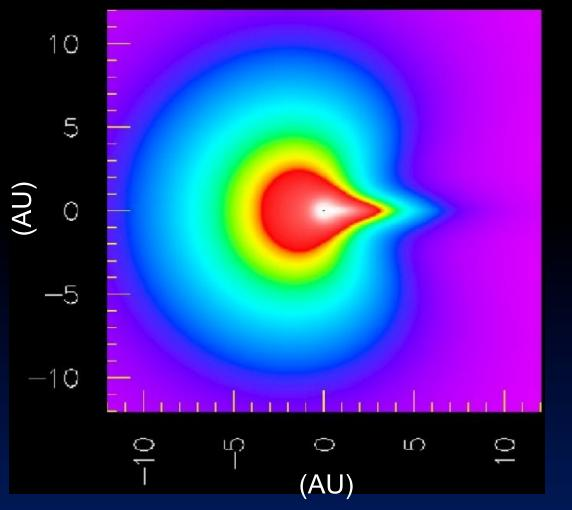


Readout streaks





SWCX Emission--looking down on ecliptic plane



More neutral H upwind

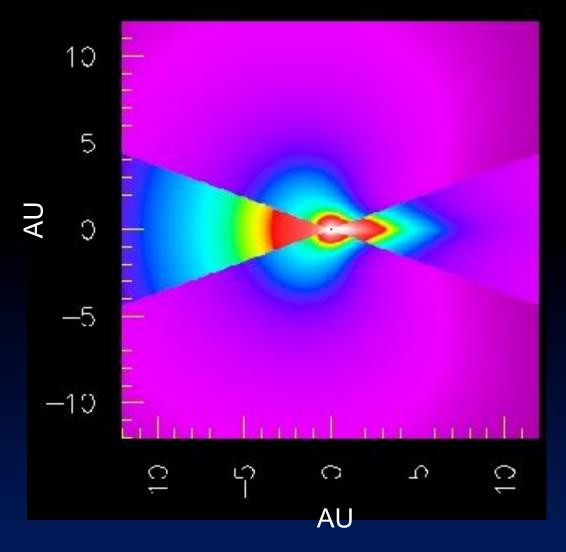
He focussing cone downwind



Pepino et al., ApJ 2004



SWCX Emission at Solar Min--view from Ecliptic Plane



Stratified wind: slow and highly ionized near ecliptic ⇒ higher CX emissivity.

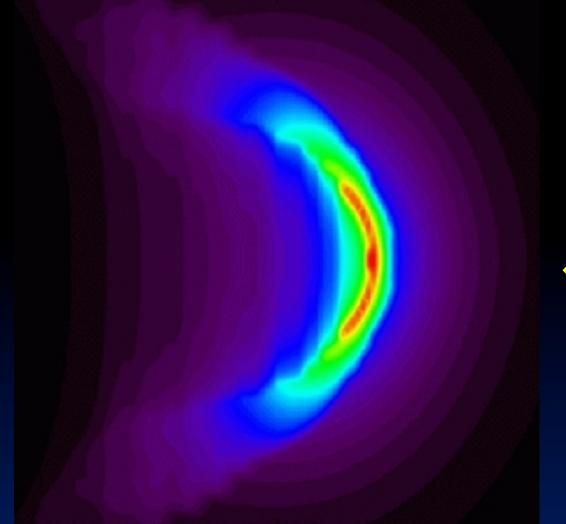
Little emission in fast wind.

Pepino et al., ApJ 2004





Geocoronal SWCX Emission



Geocoronal emission is from outside the magnetosphere $(R > 10R_E)$.

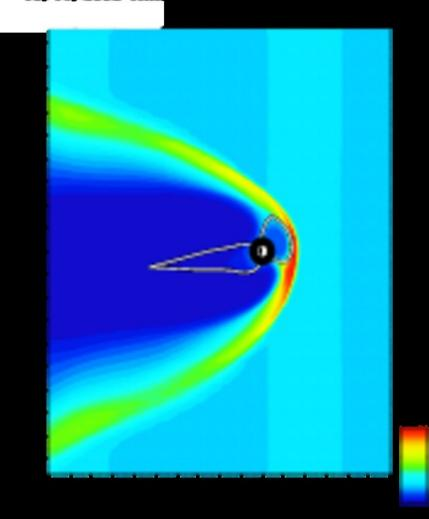
SW direction

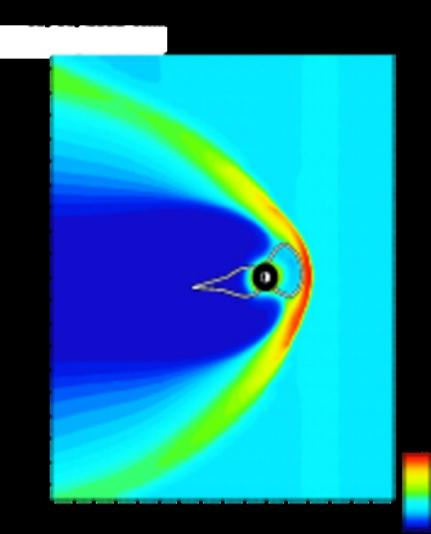
X-ray missions generally look out through the flanks.

Robertson et al. (2006)





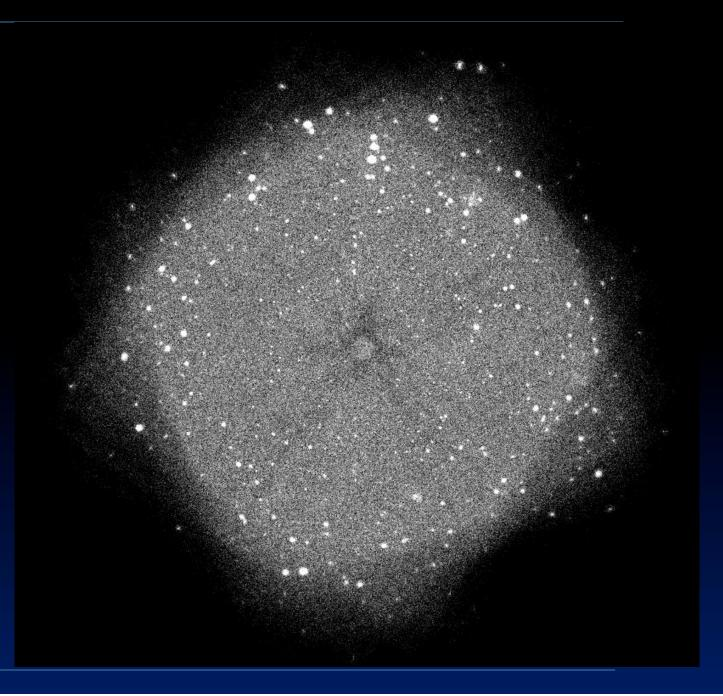








Merge 52 observations for source detection







More than 400 sources removed.

